Biocomposites from polypropylene and corn cob: Effect maleic anhydride grafted polypropylene

Salmah H.*, M.Z. Marliza and E. Selvi

School of Materials Engineering, Universiti Malaysia Perlis, 02600, Jejawi, Perlis, Malaysia

(Received May 3, 2014, Revised Jun 10, 2014, 2013, Accepted Jun 24, 2014)

Abstract. Biocomposites from polypropylene (PP) and corn cob (CC) were investigated. The effect of corn cob content and maleic anhydride polypropylene (MAPP) as compatibilizer were studied. Results showed that addition of corn cob (CC) in PP have decreased the tensile strength and elongation at break, whereas modulus of elasticity of biocomposites increased. The biocomposites with the MAPP as compatibilizer exhibited higher tensile strength and modulus of elasticity compared biocomposites without MAPP. The morphology study of biocomposites indicates that enhanced the interfacial interaction and adhesion between filler and matrix with the presence of MAPP.

Keywords: polypropylene; corn cob; compatibilizer; biocomposites

1. Introduction

Presently, natural fiber or lignocellulosic fiber reinforced polymeric composites are basically finding application in many fields due to the numerous advantages of using these lignocellulosic fibers as the reinforcing fillers in polymer compared to the synthetic ones. Some of the advantages are such as natural in origin (Salmah 2013; Yeng 2013a; Faisal 2013), relative cheapness, ability to recycle with production requiring little energy and ability to compete well in terms of strength per weight of material. Apart from that, it is also due to their economical production with few requirements for the equipment, low density and low specific weight which results in a higher specific strength and stiffness when compared to glass reinforced composites (John 2008).

However, there are some drawbacks too, such as low microbial resistance and high moisture absorption of the natural fibers that can result in swelling of the fibers which arouses concern on the dimension stability of the agro or natural fiber composites. Other than that, the main drawback of the use of natural fiber as fillers is the lower processing temperature permissible due to the possibility of fiber degradation and/or the possibility of volatile emissions that could affect the composite properties (Panthapulakkal 2007). Agro-residue or field crop such as the cereal straw, flax straw, rice husk, bagasse, cornstalk, wheat straw and corncob which categorized as natural fibers are recently being considered as an alternative for the wood-plastic composites which are at present dominating the natural fiber-composite market (Kumari 2007).

^{*}Corresponding Author, Salmah Husseinsyah, E-mail: irsalmah@unimap.edu.my

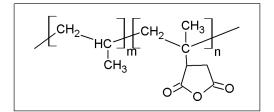


Fig. 1 Chemical structure of MAPP

The addition of the fillers to polypropylene would generally have some positive effect on its mechanical properties but even such, some drawbacks are also bound to be as most fillers and reinforcements are polar and polypropylene being a non-polar, it will result in poor adhesion between the filler and the polymer. This incompatibility will lead to poor dispersion and insufficient reinforcement with accompanying poor mechanical properties. Thus, a solution to solve this problem would be incorporating a compatibilizer (Yang 2007), addition of silane coupling agent (Ferrer 2005), chemical modification on natural filler (Tserki 2006; Aziz 2005; Acha 2003; Yeng 2013b), grafting polymer matrix with hydrophilic functional group (Wu 2005) and plasma treatment on surface of natural filler (Yuan 2004) to the reinforced polymeric composite. These methods will provide enhancement in interfacial adhesion between the filler and polymer matrix (Kim 2007).

Corn, also known as *Zea Mays* is widely cultivated around the world. Thus, corn cob is abundant and being a waste of corn industry. Moreover, the chemical compositions of corn cob containing 41.27% of cellulose, 46 % of hemicellose, 7.4 % of lignin and 5.33 % of other organic compound. Incorporation of corn cob in polymer could have economic advantages and low environment impact. In our previous studies, the corn cob was used as filler in chitosan biocomposite film (Yeng 2013a; Yeng 2013b; Yeng 2013c).

The main disadvantage of using composites is low compatibility between hydrophilic character of the polar filler and hydrophobic character of non-polar matrix polymer (Yang 2007). Natural filler do not well disperse easily in thermoplastic polymer polyolefin and biodegradable polymer such as polyolefin and biodegradable polymer. Due to strong intermolecular hydrogen bonding between natural filler, they tend to agglomerate during compounding processing with the matrix polymer. The low compatibility and interfacial adhesion of bio composites lead to low mechanical properties of final product (Wu, 2005; Aziz, 2005; Acha, 2003). Therefore study of ways to improve the interfacial adhesion between natural filler and matrix polymer is very important for the application of composites in industrial application. In recent years, the various methods that have been studied to improve the interfacial adhesion of composites, by modifying the natural filler surface, have included the use of maleic anhydride-grafted polypropylene (MAPP) (Yang 2007). The utilization of maleic anhydride polypropylene (MAPP) (Fig. 1) provides a very effective compatibilizer for bio-composites in order to improve the natural filler-matrix interfacial interaction. In our previous studies, we have been reported the use of compatibilizer in composites to improve the properties (Chun 2013a; Chun 2013b). Park et al. (2006) reported MAPP can promote better interfacial interaction through the formation of covalent bonds between the filler and matrix.

The aim of this research to study the effect of corn cob content and maleic anhydride

polypropylene (MAPP) as a compatibilizer on tensile properties and morphology of Polypropylene (PP)/Corn cob (CC) bio composites.

2. Methodology

2.1 Materials

Polypropylene grade S12232 G112 in pellet form supplied by the Polypropylene Malaysia Sdn. Bhd. The density value of PP was 0.90 g/cm³ and MFI 45 g/10 min (230°C/2.16kg, ASTM D1238). The corn cob filler used was in powder form. The fresh corns were used in this research which was obtained from local farmer in Perlis, Malaysis. The corns were then cleaned by peeling off the husk and the kernels. Then the corn cob was washed, chopped to slightly smaller portion followed by breaking into smaller piece. The corn cobs were dried at 80°C for 24 hours. The dried corn cob was then grounded to make finer corn cob powder. The average particle size of corn cob 66 μ m, was analyzed by using the Malvern particle size analyzer equipment. The maleic anhydride polypropylene was obtained from Aldrich, Malaysia with density 0.934 g/cm3 and MFI is 115 g/10min (190°C/2.16kg, ASTM D1238).

2.2 Preparation of biocomposites

Polypropylene grade S12232 G112 in pellet form supplied by the Polypropylene Malaysia Sdn. Bhd. The density value of PP was 0.90 g/cm³ and MFI 45 g/10 min (230°C/2.16kg, ASTM D1238). The corn cob filler used was in powder form. The fresh corns were used in this research which was obtained from local farmer in Perlis, Malaysis. The corns were then cleaned by peeling off the husk and the kernels. Then the corn cob was washed, chopped to slightly smaller portion followed by breaking into smaller piece. The corn cobs were dried at 80°C for 24 hours. The dried corn cob was then grounded to make finer corn cob powder. The average particle size of corn cob 66 μ m, was analyzed by using the Malvern particle size analyzer equipment. The maleic anhydride polypropylene was obtained from Aldrich, Malaysia with density 0.934 g/cm3 and MFI is 115 g/10min (190°C/2.16kg, ASTM D1238).

2.3 Tensile properties

The tensile testing was carried out using Instron 5569 machine based on ASTM D638. The speed was set to 50 mm/min and the gauge length set to 50 mm. The tensile strength, elongation at break and modulus of elasticity for each samples were automatically calculated by the instrument software.

Table 2 Formulation of u	incompatibilized and	compatibilized PP/corn	cob biocomposites
	ap aa		

Materials	Uncompatibilized biocomposites	Compatibilized biocomposites
Polypropylene (php)	100	100
Corn cob (php)	0, 10, 20, 30, 40	0, 10, 20, 30, 40
MAPP (php)	-	3*

*3 php from weight of polypropylene

2.4 Morphology study

The tensile fracture surface of bio composites was studied by using Scanning Electron Microscope (SEM) machine model JOEL JSM-6460LA. This test was carried out to investigate the corn cob filler distribution and interfacial interaction between filler and matrix. The fracture ends of specimens were mounted on aluminium stubs and sputter coated with a thin layer of paladium to avoid electrostatic changing during examination.

3. Results and discussion

3.1 Tensile properties

Fig. 2 shows the effect of filler loading on the tensile strength of the uncompatibilized and compatibilized of PP/corn cob biocomposites. It can be seen that the tensile strength of uncompatibilized and compatibilized biocomposites decreases with increasing corn cob loading. As the filler loading increase, the poor wetting of the corn cob by the thermoplastic matrix gave rise to poor interfacial adhesion between the filler and polypropylene matrix. At similar filler loading, the compatibilized PP/corn cob bicomposites exhibit higher tensile strength than uncompatibilized biocomposites. The higher tensile strength of compatibilized biocomposites due to the presence of MAPP, where the anhydride groups present in the MAPP covalently bonds to the hydroxyl group of the filler surface. This improved interaction and adhesion between the filler and the matrix leads to a better matrix to filler stress transfer thus producing the higher tensile strength. Fig. 3 displays the proposed schematic reaction between PP/corn cob biocomposite and MAPP.

Fig. 4 illustrate the elongation at break of uncompatibilized and compatibilized PP/CC biocomposites. The elongation at break of uncompatibilized biocomposites decreased trend with CC loading increased. This due to more weak interfacial region between filler and matrix are

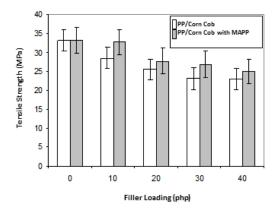


Fig. 2 The effect of filler loading on the tensile strength of uncompatibilized and compatibilized PP/CC biocomposites

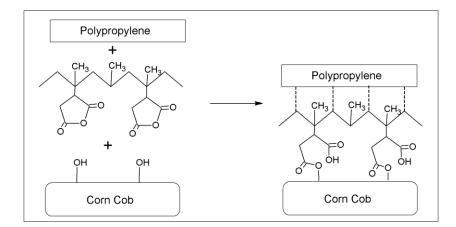


Fig. 3 Proposed schematic reaction between PP/corn cob biocomposite and MAPP

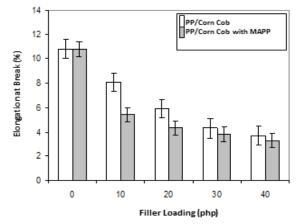


Fig. 4 The effect of filler loading on elongation at break of uncompatibilized and compatibilized PP/CC biocomposites

formed. At similar filler loading, elongation at break of compatibilized PP/CC biocomposites lower than uncompatibilized biocomposites. This due to the addition of MAPP to the composites decreased the elongation at break as a result of improved adhesion between the corn cob and the polypropylene matrix thus restricting polymer mobility. It is also possible that the increase in stiffness upon addition of MAPP made the biocomposites more brittle.

The effect of filler loading on modulus of elasticity of the uncompatibilized and compatibilized PP/CC biocomposites is illustrated in Fig 5. It can be seen that the modulus of elasticity increased with increasing corn cob loading. Usually an increase in the modulus of elasticity indicates that the stiffness of the biocomposite samples. However, at similar corn cob loading, the compatibilized PP/CC biocomposites exhibit slightly higher modulus of elasticity than the uncompatibilized biocomposites. This is due to the presence of MAPP which enhanced stress transfer of the filler matrix interphase as the MAPP also improves filler dispersion in the polymer matrix.

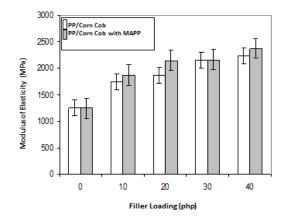


Fig. 5 The effect of filler loading on modulus of elasticity of uncompatibilized and compatibilized PP/CC biocomposites




Fig. 6 The SEM micrograph of tensile fracture surface of uncompatibilized biocomposite (20 php corn cob)

3.2 Morphology study

The tensile fractured surfaces of both uncompatibilized and compatibilized PP/CC biocomposites at 20 and 40 php are shown in Figs 6 to 9. Fig 6 shows the fracture surface of PP/CC composites at 20 php filler loading. It can be seen that the surface of the fracture looks rough with presence of some holes/pores and a gap between the corn cob and matrix as an effect of filler pull-out. This is due to the weak interfacial adhesion of the polar cornstalk filler and non-polar polypropylene matrix. Fig 7 exhibits that at higher CC loading which is 40 php, the biocomposite appears to have worse filler distribution and agglomeration which is a clear indication of weak interfacial adhesion and incompatibility between the corn cob filler and polypropylene matrix. However, by incorporating the polypropylene graft maleic anhydride (MAPP) as compatibilizer, the composites in Figs 8 and 9 showed good filler dispersion in the

Biocomposites from polypropylene and corn cob: Effect maleic anhydride grafted polypropylene 135




Fig. 7 The SEM micrograph of tensile fracture surface of uncompatibilized biocomposite (40 php corn cob)




Fig. 8 The SEM micrograph of tensile fracture surface of compatibilized biocomposite (20 php corn cob)




Fig. 9 The SEM micrograph of tensile fracture surface of compatibilized bicomposite (40 php corn cob)

matrix, effective wetting of fillers by the matrix as well as strong interfacial adhesion between the components as there is less of filler particle agglomeration or pull out of filler from matrix. The fillers were coated in matrix PP. These observations are consistent that the MAPP compatibilizer is covalently bond to both the PP matrix and the corn cob filler to provide a more effective filler-matrix adhesion thus proving with tensile properties as discuss previously.

4. Conclusions

The tensile strength and elongation at break of PP/CC biocomposites decreased with increasing corn cob loading while modulus of elasticity increased. The compatibilized biocomposites have higher tensile strength and modulus of elasticity compared to the uncompatibilized biocomposites. The incorporation of compatibilizer proved to be effective in enhancing the compatibility of a system comprising of hydrophilic corn cob filler and hydrophobic polypropylene. The morphology study indicates that the interfacial adhesion between corn cob and PP matrix was enhanced with MAPP as compatibilizer.

References

- Acha, B.A., Aranguren, M.I. and Marcovich, N.E. (2003), "Composites from PMMA modified thermoset and chemically treated woodflour", *Polym. Eng. Sci.*, **43**(3), 999-1010.
- Aziz, S.H., Ansell, M.P., Clarke, S.J. and Panteny, S.R. (2005), "Modified polyester resins for natural fibre composites", *Compos. Sci. Technol.*, 65, 525-535.
- Chun, K.S., Husseinsyah, S. and Osman, H. (2013a), "Utilization of cocoa pod husk as filler in polypropylene biocomposites: effect of maleated polypropylene", J. Thermoplast. Compos. Mater., In Press, DOI: 10.1177/0892705713513291.
- Chun, K.S., Husseinsyah, S. and Osman, H. (2013b), "Tensile properties of polypropylene/cocoa pod husk biocomposites: effect of maleated polypropylene", *Adv. Mater. Res.*, 747, 645-648.
 Faisal, A., Salmah, H. and Kamarudin, H. (2013), "Mechanical, morphological and thermal properties of
- Faisal, A., Salmah, H. and Kamarudin, H. (2013), "Mechanical, morphological and thermal properties of chitosan filled polypropylene composites: the effect of binary modifying agent", *Compos. Part A*, 46, 89-95.
- John, M.J. and Thomas, S. (2008), "Biofibres and biocomposites", Carbohydr. Polym., 71(8), 343-345.
- Kim, H.S., Lee, B.H., Choi, S.W., Kim, S. and Kim, H.J. (2007), "The effect of types of maleic anhydride-grafted polypropylene (MAPP) on the interfacial adhesion properties of bio-flour-filled polypropylene composite", *Compos. Part A*, **38**(6), 1473-1482.
- Kumari, R., Ito, H., Takatani, M., Uchiyama, M. and Okamoto, T. (2007), "Fundamental studies on wood/cellulose–plastic composites: effects of composition and cellulose dimension on the properties of cellulose/PP composite", J. Wood Sci., 53 (6), 470-480.
- Marti Ferrer, F., Vilaplana, F., Ribes Greus, A., Benedito Borras, A. and Sanz Box, C. (2005), "Flour rice husk as filler in block copolymer polypropylene: effect of different coupling agents", J. Appl. Polym. Sci., 99, 1823-1831.
- Panthapulakkal, S. and Sain, M. (2007), "Agro-residue reinforced high-density polyethylene composites: fiber characterization and analysis of composite properties", *Compos.*, **38**(6), 1445-1446.
- Park, J.M., Quang, S.T., Hwang, B.S. and DeVries, K.L. (2006), "Interfacial evaluation of modified juta and hemp fibers/polypropylene (PP)-maleic anhydride polypropylene copolymer (PP-MAPP) composites using micromechanical technique and nondestruction acoustic emission", *Compos. Sci Technol.*, 66, 2686-2699.

136

Biocomposites from polypropylene and corn cob: Effect maleic anhydride grafted polypropylene 137

- Salmah, H., Bee Ying, L. and Teh, P.L. (20120), "Melt Rheological and Thermal Properties of Low Density Polyethylene/Palm Kernel Shell Composites: Effect of Polyethylene Acrylic Acid", *International Journal Polymeric Material*, 61, 1-11, 2012
- Tserki, V., Matzinos, P. and Panayiotou, C. (2006), "Novel biodegradable composites based on treated lignocellulosic waste flour as filler. Part II. Development of biodegradable composites using treated and compatibilized waste flour", *Compos. Part A*, 37, 1231-1238.
- Wu, C.S. (2005), "Improving polylactide/starch biocomposites by grafting polylactide with acrylic acid-characterization and biodegradability assessment", *Macromol. Biosci.*, 5, 352-361.
- Yang, H.S., Kim, H.J., Park, H.J., Lee, B.J. and Hwang, T.S. (2007), "Effect of compatibilizing agents on rice-husk flour reinforced polypropylene composites", *Comp. Struct.*, 77, 45-55.
- Yeng, C.M., Salmah, H. and Sam, S.T. (2013a), "Corn cob filled chitosan biocomposites films by cross-linking with glutaraldehyde", *Bioresour.*, 8(2), 2910-2922.
- Yeng, C.M., Salmah, H. and Sam, S.T. (2013b), "Modified corn cob filled chitosan biocomposites films", *Polm. Plast. Technol. Eng.*, 52(14), 1496-1502.
- Yeng, C.M., Salmah, H. and Sam, S.T. (2013c), "Corn cob filled chitosan biocomposite films", *Adv. Mater. Res.*, **747**, 649-652.
- Yuan, X., Jayaraman, K. and Bhattacharyya, D. (2004), "Effects of plasma treatment in enhancing the performance of woodfibre-polypropylena composites", *Compos. Part A*, 35, 1363-1374.